# JX 2-215 B10 NT20 🐼



Electric - Qmax 46 m<sup>3</sup>/h - 767 l/min (202 USgpm) - Hmax 60 m (197 ft) Code not yet assigned



Suction port Threaded - 2" ISO 228 (BSP) Delivery port Threaded - 2" ISO 228 (BSP) Qmax 46 m<sup>3</sup>/h - 767 l/min (202 USgpm) Hmax 60 m (197 ft) Solids handling 14 mm (0.55") Motor power 11 kW - 15 HP Motor type **IEC** standard **Cast iron frame** Motor brand CEMP Weight 279 kg (615 lb)

**Product Data** 

Indicative picture of the product

## Close-coupled self-priming centrifugal pump with electric motor

## Characteristics

The J series self-priming centrifugal pumps are used in applications where a rapid priming capacity is required from demanding suction heights combined with the ability to transfer and manage polluted fluids, dirty and abrasives with suspended large diameter solids. The system is based on an inspectable pump casing which also acts as a water tank allowing a first quick priming without auxiliary systems, simplifying management of the system and reducing the time for maintenance. Within the physically permitted suction height limits, J pumps are a more comfortable and reliable solution than submersible pumps and vertical submersed impeller pumps. JX pumps include a thermocouple for back-sealing quench fluid temperature measurement. The pumping units in accordance with Directive 2014/34 / EU, have the following identification marking:

( E (Ex) II 2/2 G Ex IIB T5...T3 Gb X

### Applications

#### Industry:

clean, dirty, sandy, muddy, neutral, alkaline, acidic liquids; low viscous petroleum products, solvents even if dirty; milk of lime, caustic soda; washing, cooling, recirculation, smoke scrubbing.

#### Treatment:

pumping polluted corrosive wastewater containing sand, mud or solids in suspension; dosing neutralizing liquids; pumping out settled sludge.

## **Benefits**

1) Rapid self-priming Without foot valve up to a height of 7.5 m (24.5 ft)

**2) High resistance** To abrasive liquids which are turbid and sandy

3) Semi-open impeller High thickness casting impact resistant

#### 4) Wear plate

Easily replaceable stainless steel wear plate, front to the impeller

#### 5) Easy maintenance

Removable front cover for direct access to the impeller

#### Naval:

loading and unloading; bilge pumping; washing, firefighting, stripping, sanitary duty and circulation.

#### Agriculture:

surface irrigation; liquid manure oxygenation; transfer and spraying liquid manure or fertilizers; distribution of liquid animal feed; transfer of wine must; washing.

Varisco S.r.I. has certified its Quality, Environment and Safety Management System in accordance with the requirements of the international standard ISO 9001-14001-45001, recognized by the Lloyd Register.

Data sheet: code not yet assigned © Varisco S.r.l. 2021

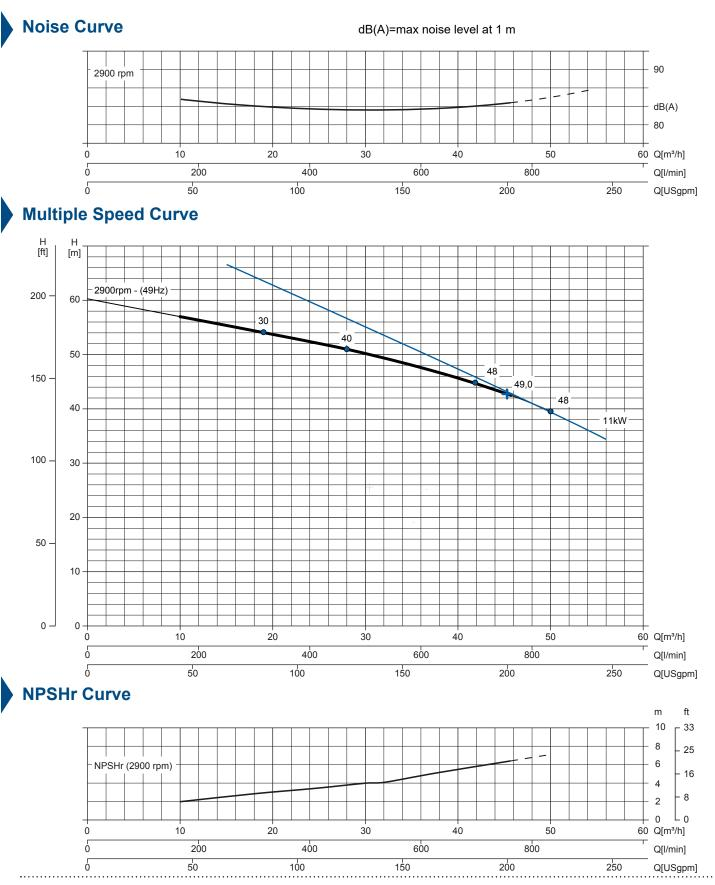
www.varisco.it

# JX 2-215 B10 NT20 🕼

**PERFORMANCE CURVES** 



Test according to UNI EN ISO 9906 standard - level 2B Test liquid: clean water, density 1.000 kg/m<sup>3</sup> Spherical solids handling: D.14 mm (0.55") Priming time (2,900 rpm): **26s from 1,5 m (5 ft)** Installed power: **11 kW - 15 HP (2900 rpm)** 



#### www.varisco.it

# JX 2-215 B10 NT20 🐼



**TECHNICAL DATA** 

## Pump

i unp	
Pump model	J2-215
Qmax [2,900 rpm]	46 m³/h - 767 l/min (202 USgpm)
Hmax [2,900 rpm]	60 m (197 ft)
Suction port	Threaded - 2" ISO 228 (BSP)
Delivery port	Threaded - 2" ISO 228 (BSP)
Impeller type	Semi-open, 4 vanes
Solids handling	14 mm (0.55")
Casing	ASTM A351 CF3M stainless steel + zinc anodes
Impeller	ASTM A351 CF3M stainless steel
Wear plate	ASTM A351 CF3M stainless steel
Non-return valve	Check-valve, FKM
Shaft	SAF 2205 stainless steel
Mechanical seal	Silicon carbide / Silicon carbide
Elastomers	FKM
Lubrification	Liquid
Thermocouple	"J" type - Temperature range from 0° up to 300°C
Oiler	Glass - Capacity 140 cc

## Motor

Mains supply (Three-phase)	380 VD/660 VY ± 5%	400 VD/690 VY ± 5%	415 VD/720 VY ± 5%	
Frequency (Nominal speed)		50 Hz ± 2% / 2,900 rpm		
Absorbed current	20,86 A (D)	19,94 A (D)	19,23 A (D)	
Starting Current Is/In	7.2	7.9	8.5	
Efficiency (100%)	91,2% (IE3)	91,2% (IE3)	91,3% (IE3)	
Model		CEMP		
Standards		IEC 60034-1		
Construction		Cast iron, TEFC		
Mounting arrangement	IM 2001 B35			
No. poles	2			
Rated power	11 kW - 15 HP			
Degree of protection	Ex-db IIB T4 Gb / IP55			
Markings		CE		
Insulation class/Temperature		F/80°K		
Duty type		Continuous - S1		
Temperature sensors		PTC, available as option		

### Arrangement

Height connection	0.3 m (12")
Features	Close-coupled with rigid coupling "N"
Color	RAL 5010 blue (standard)
Coating	Polyurethane enamel, average thickness of 100 µm
Dimensions	420 x 1024 x 555 mm (16 x 40 x 22")
Model	Close-coupled N

### Optionals

Flanged ports DN50 PN16 EN1092-1 Type B	
Flanged ports 2" ANSI B16.1 Class 125 R.F.	

## Weight

Net weight

279 kg (615 lb)

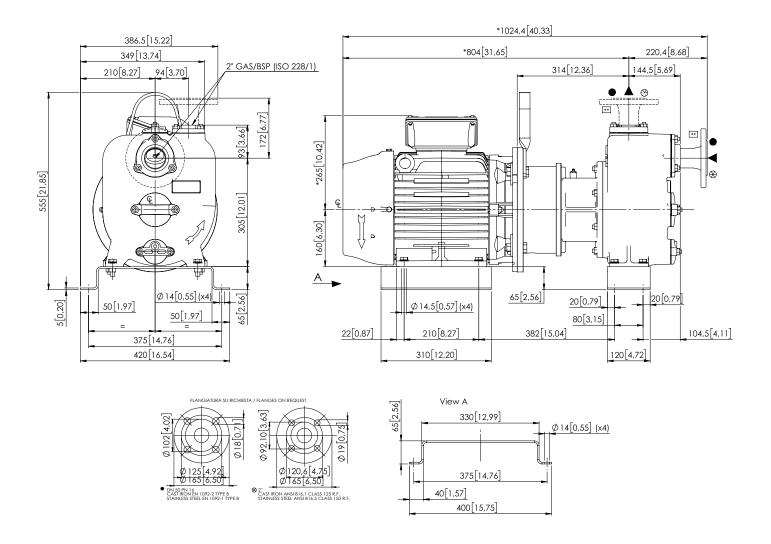
cod. 10042790 cod. 10042826

# JX 2-215 B10 NT20 🐼



## DIMENSIONS

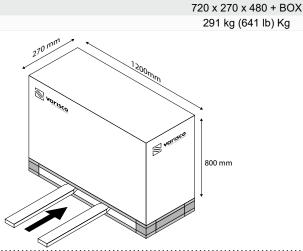
mm [in]



## PACKAGING DIMENSIONS

### Dimensions

JX 2-215 B10 NT20 (L x W x H mm) Gross weight (pump + packing)



Data sheet: codice not yet assigned © Varisco S.r.l. 2021 Specification is subject to change without prior notice. Please check with your Varisco representative for the latest specifications.

www.varisco.it